
Improve Your Ensemble and Get the Performance Results You Want: The Director's Guide



Principles of Musical Performance: Improve your ensemble and get the performance results you want (The Director's Guide Book 1) by Brett Callwood

🚖 🚖 🚖 🊖 5 out of 5	
Language :	English
File size :	1204 KB
Text-to-Speech :	Enabled
Enhanced typesetting:	Enabled
Word Wise :	Enabled
Print length :	101 pages
Lending :	Enabled
Screen Reader :	Supported



As a director, you have the unique opportunity to shape the sound and performance of your ensemble. By fostering a positive and supportive environment, providing clear instruction, and setting high expectations, you can help your musicians reach their full potential and create a truly memorable musical experience.

The Importance of Cohesion

One of the most important aspects of a successful ensemble is cohesion. This refers to the ability of the group to perform as a единый, with each musician playing their part in a coordinated and harmonious way. Cohesion is essential for creating a polished and professional sound, and it can also help to improve the overall morale of the group.

There are a number of things you can do to foster cohesion within your ensemble. Here are a few tips:

- Set clear goals and expectations. Every member of the ensemble should know what is expected of them, both individually and as a group. This will help to ensure that everyone is working towards the same goal.
- Provide regular feedback. Both positive and negative feedback can help musicians to improve their performance. Be specific in your feedback, and offer suggestions for improvement.
- Create a positive and supportive environment. Musicians are more likely to perform well when they feel supported and encouraged. Make sure to praise your musicians for their hard work and dedication, and create a positive atmosphere in which they can learn and grow.
- Encourage teamwork. The best ensembles are those in which the musicians work together as a team. Encourage your musicians to help each other out, and to share their knowledge and experience.

Effective Communication

Communication is essential for any successful relationship, and this is especially true in the context of an ensemble. As a director, you need to be able to communicate your musical vision to your musicians in a clear and concise way. You also need to be able to listen to your musicians and to respond to their feedback. Here are a few tips for effective communication:

- Use clear and concise language. When you are giving instructions, be sure to use language that is easy to understand. Avoid using jargon or technical terms that your musicians may not be familiar with.
- Be specific. Don't give vague instructions. Instead, be specific about what you want your musicians to do. For example, instead of saying "play louder," say "increase your volume by 10%."
- Listen to your musicians. It is important to listen to your musicians and to respond to their feedback. This will help you to build trust and rapport with your group, and it will also help you to improve your communication skills.
- Be patient. It takes time to build effective communication skills. Don't get discouraged if you don't see results immediately. Keep working at it, and eventually you will see improvement.

Rehearsal Techniques

Rehearsals are an essential part of the ensemble experience. They provide an opportunity for musicians to learn new music, to improve their playing skills, and to come together as a group. As a director, it is important to make the most of your rehearsal time.

Here are a few rehearsal techniques that can help you to improve the performance of your ensemble:

 Start with a warm-up. A warm-up will help your musicians to prepare their bodies and minds for playing. It should include a variety of exercises that focus on breathing, stretching, and playing simple scales and exercises.

- Set clear goals for each rehearsal. What do you want to accomplish by the end of the rehearsal? Make sure that your musicians know what the goals are, and that they are working towards them.
- Break down complex pieces. If you are working on a complex piece of music, break it down into smaller sections. This will make it easier for your musicians to learn and to play the piece correctly.
- Use a variety of teaching methods. Different musicians learn in different ways. Use a variety of teaching methods to accommodate the different learning styles of your musicians.
- Be patient. It takes time to learn new music and to improve playing skills. Be patient with your musicians, and don't get discouraged if they don't progress as quickly as you would like.

Performance Tips


After all the hard work of rehearsals, it is finally time for the performance. This is the moment when your ensemble gets to show off their skills and to share their music with the world. Here are a few tips for making your performance a success:

- Be prepared. Make sure that your musicians are well-rehearsed and that they know the music thoroughly. There is nothing worse than going into a performance feeling unprepared.
- Stay calm. It is normal to feel nervous before a performance.
 However, it is important to stay calm and focused. Your musicians will

feed off of your energy, so if you are calm and confident, they will be too.

- Communicate with your musicians. During the performance, use facial expressions and gestures to communicate with your musicians. This will help to keep the ensemble together and to ensure that everyone is playing in time and with the correct dynamics.
- Enjoy the moment. Performing is a lot of work, but it is also a lot of fun. Enjoy the moment and share the joy of music with your audience.

Directing an ensemble is a challenging but rewarding experience. By following the tips in this guide, you can help your ensemble to reach their full potential and to create a truly memorable musical experience. Remember, the most important thing is to be patient, supportive, and passionate about your music. With the right approach, you can help your ensemble to achieve great things.



Principles of Musical Performance: Improve your ensemble and get the performance results you want (The Director's Guide Book 1) by Brett Callwood


🚖 🚖 🚖 🚖 5 out of 5		
Language	: English	
File size	: 1204 KB	
Text-to-Speech	: Enabled	
Enhanced typesetti	ng : Enabled	
Word Wise	: Enabled	
Print length	: 101 pages	
Lending	: Enabled	
Screen Reader	: Supported	

DOWNLOAD E-BOOK



Classic Festival Solos Bassoon Volume Piano Accompaniment: The Ultimate Guide

The Classic Festival Solos Bassoon Volume Piano Accompaniment is a collection of 12 solos for bassoon with piano accompaniment. The solos are all taken from the standard...



Unveiling the Courage: Insurgent Women Female Combatants in Civil Wars

In the face of armed conflict and civil wars, women's experiences and roles often remain underrepresented and overlooked. However, emerging research sheds...